## Introduction

This document will help guide you through exporting your academic timetable into an external calendar of your choice. From here it is possible to view your timetable from either a tablet or smartphone — assuming the calendar you have exported the data is the same calendar that you use on the device.

# Important note for New students

Your Welcome Week timetable can be found via the <u>Welcome Week</u> home page.

Your academic timetable will only become available once you have enrolled and we have assigned you to your courses. This will occur during Welcome Week and will be completed by the Friday of that week.

You will be shown during Welcome Week how to access and download your Academic Timetable. Only then will you be able to export your timetable to your calendar.

# Staff and Continuing students importing next years timetable

The system which import calendars only functions on one database year at a time. While we are still in the current academic year you can only download the timetable for the current year. The switch-over to the new year occurs in the last week of August. From then on, you should be able to download your timetable for the new academic year.

#### Pre-Requisite

Before you begin the process to download your calendar, you would need the appropriate URL for the timetable calendar. The URL can be obtained using the following steps:

#### Staff Timetable URL:

To download the calendar for a member of staff, please go to the following URL: https://timetable.yorksj.ac.uk/CalendarService/default.aspx?StaffIcal&p1=name@yorksj.ac.uk The highlighted text will change based on the staff member's email address whose calendar you are wanting to view. For e.g. to view Laura's calendar the URL will be:

https://timetable.yorksj.ac.uk/CalendarService/default.aspx?StaffIcal&p1=l.hampshire@yorksj.ac .uk

Should you have any problems when attempting to export the information please do contact the Timetable office via email at <u>timetable@yorksj.ac.uk</u>

#### Student Timetable URL:

To download the calendar of a student, please go to the following URL: <u>https://timetable.yorksj.ac.uk/CalendarService/default.aspx?StudentIcal&p1=student\_id</u> Replace student id with your student number. For e.g. <u>https://timetable.yorksj.ac.uk/CalendarService/default.aspx?StudentIcal&p1=01234567</u> \*\*The student id will change as per user\*\*

Once you have obtained the URL you can proceed to the instructions for your appropriate mailbox in this document.

### Download Calendar onto Outlook 2010

#### Step 1: Select the calendar tab

Step 2: On the left hand pane, right click on your 'My Calendars' and select 'Add Calendar' and click 'From Internet'.

FILE			JLIN		RECEIVE	FULDI	.1\	VIEVV	A	JD-IN3	,										
		<b></b>	2			•											↔	0	-		arch F Addr
New		lew	Nev		New Lync	Toda	-	Vext 7	Day			Month	Schedule View		Calendar • Groups •	E-mail	Share	Publis			
Appointme	New	-	litems	5 *	Meeting Lync Meeting		То	Days		Week	Arrange				Calendars	Calendar		hare	<ul> <li>Permission</li> </ul>	IS	Fi
						9 00	10	Cal.			Arrange	-		* ivialiage	Caleffuals		3	lidie			
4			r 2014				▶	20 -	- 24	Octo	ober	2014				York	GBR -	À	Today		To
MO	TU WI	E TH	FR S	SA	SU														66°F/42°F		66
25	26 27	28	29	30	31			MONDA	λY					TUESDAY				WE	DNESDAY		
1	2 3	3 4	5	6	7			20						21				22			
8	9 10	) 11	12	13	14		1	20						21				22			
15	16 17	18	19	20	21																
22	23 24	25	26	27	28																
29	30					80															
	Oct	tober	2014																		
MO	TU WI	Е ТН	FR S	5A	su	09															
					5																
6	7 8		10																		
						10															
			17																		
	21 22					11															
	28 29				2		- P	•													
3	4 5	6	7	8	9	10	1	ent													
						12	1	Previous Appointment													
▷ ■ My	Calen	dars						oddy													
			<u>R</u> ena	me	Group			sno 2													
D Sha	red C	ć	D <u>e</u> let	te G	Group			revio													
			Remo	ove	All Calenda	ars	6	2													
Oth	er Ca				endar Grou																
		<b>*</b> =										1									
▷ 🗌 Roo	ms		<u>A</u> dd (	Cal	endar	•	•	From A	ddress	Book.											
			<u>A</u> rran	ige	By Name		0	From <u>F</u>	<u>Room L</u>	ist											
			<u>S</u> how	AI	I Calendars			From I	nternet												
			Refre	sh	Free/Busy		0	Open S	Shared	Calend	lar										
			Move	- 11	n																
			Move																		
		-		_																	
N 4 *	1 (	- I		.1		- 1		т													

#### Step 3: Paste the URL of the calendar in the box as shown below and press 'OK'.

New Internet Calendar Subsc	ription	x
Enter the location of the interne	t calendar you want to add to O	utlook:
'CalendarService/default.aspx?S	taffIcal&p1=s.nisar@yorksj.ac.uk	:
Example: webcal://www.example	a.com/calendars/Calendar.ics	
	OK Cano	el l

Step 4: You will be shown a pop up as below, Click 'Yes'. Your new calendar will be available to view in your outlook.

							Ca	lendar - D	eveloper	s@yorksj.	ac.uk - Outloo	ok				
W AD	DD-INS															
Day	Week	Week Arrange	Month	Schedule View	Open Calenda Manag	Cale		E-mail Calendar			Calendar Permissions	A	ch People ddress Book Find			
Sept	embe	er - 5	5 Oct	ober 2	2014			York	, GBR 🝷	Ś	Today <b>61°F/48°F</b>	¢	Tomorrow 62°F/46°F	Ċ	Saturday 62°F/45°F	
YAC			TUE	SDAY			WE	DNESDA	(		THURSDAY	(		FRIDA	λY	SATU
			30				1				2			3		4
												2				
						Micros	Add upda	ates?			ook and subsc	ribe to				
							To co			Calendar, d	lick Advanced. Yes	No				
							-	-	-	_		-				

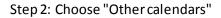
Step 5: You will see your newly calendar as shown in the image below.

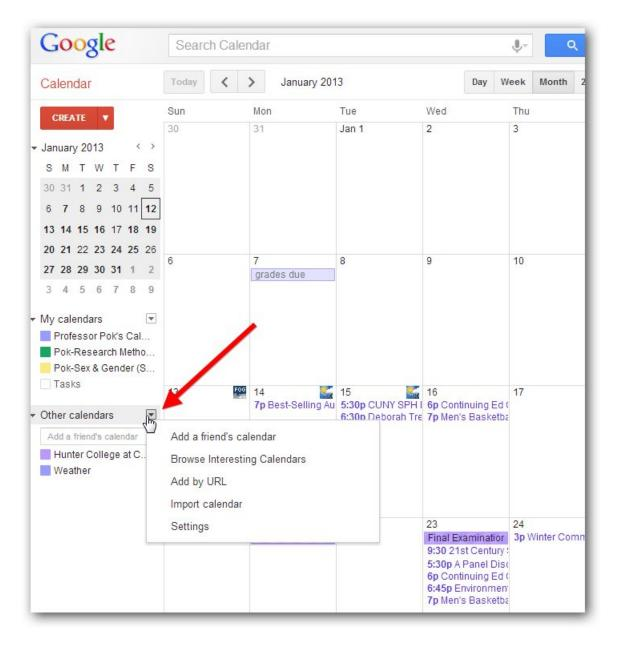
FILE HOME SEND / RECEIVE	FOLDER VIEW ADD-INS	-45795	6205 - Inte	rnet Calendiars - Outlook		
New New New New Lync Meeting New New Lync Meeting	Days Week	Month Schedule Open Cale	ps * Calendar Calendar Online			
✓ September 2014 <sup>6</sup> Mo TU WE TH FR SA SU	+ > 20 - 26 October 2	014		Today 66'F/42'F 66'F/46'F	Sunday 68°F/48°F	
25 26 27 28 29 30 31	MONDAY	TUESDAY	WEDNESDAY	THURSDAY	FRIDAY	SATURDA
1 2 3 4 5 6 7 8 9 10 11 12 13 14 15 16 17 18 19 20 21	20	21	22	23	24	25
22 23 24 25 🔀 27 28 29 30	08					
October 2014 MO TU WE TH FR SA SU 1 2 3 4 5	09 122350-A - INDUCTION (OCCUPATIONAL THERAPY - FT/112 - IT ROOM					
6 7 8 9 10 11 12 17 14 <b>15</b> 16 17 18 19	10					
20 21 22 23 24 25 26 27 28 29 30 31 1 2 3 4 5 6 7 8 9	11					
A  My Calendars	12				122350-A - INDUCTION (OCCUPATIONAL THERAPY - FT/210 - IT ROOM	
	13					
Calendar	14 new calendar un	der 'My Calendars'				
P Shared Calendars	15			122350 A - INDUCTION (OCCUPATIONAL THERAPY - FT/112 - IT ROOM		
Other Calendars	16					
0 🗌 Rooms	17			122350-A - INDUCTION (OCCUPATIONAL THERAPY - FT/210 - IT ROOM		

#### Download Calendar onto Google mail:

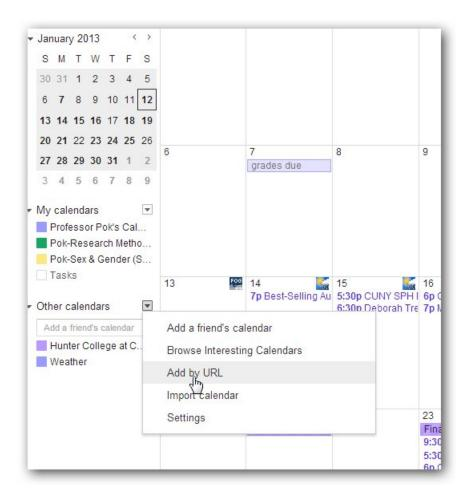
To download your calendar onto an android device you will need to setup the calendar in your Gmail account. The instructions to achieve that are as follows:

Step 1: Go to Google Calendar on the web.

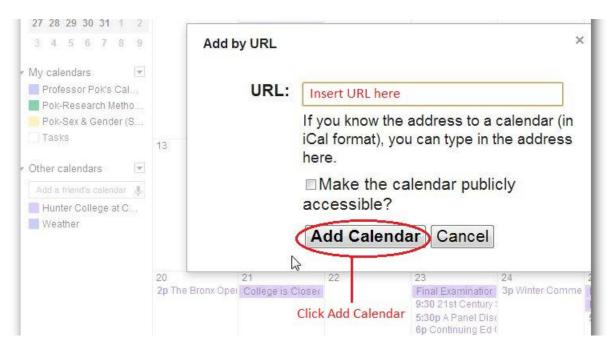





Step 3: In the dropdown menu, choose "Add by URL"



Step 4: Insert the URL in the URL text box and click "Add Calendar"





# Step 5: Once you click Add Calendar you will see the Calendar added to the list of "Other Calendars" as shown below

Apple Mac – iCal



Step 1: From the applications folder, open the iCal application

Step 2: From the Calendar menu, choose the subscribe option

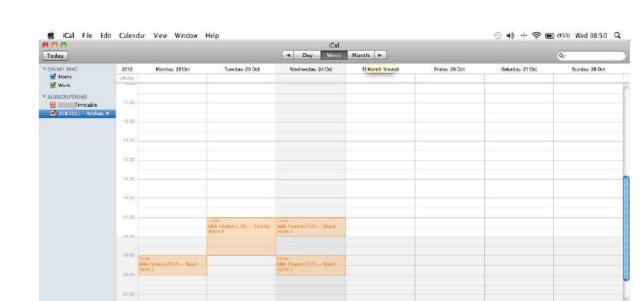
	Go Online		<ul> <li>Day Week</li> </ul>	Month 🕨			Q
MAC	Go Offilne	Turoschay, 18 Oet	Wedneseday, 17 Oct	Thursday, 18 Oct	Friday, 19 Oct	Beturday, 20 Oct	Banday, 21 Oc
Forme Work ISCRIPTIONS	Publish Unpublish Send Publish Email			-			
imetable	Refresh XR Refresh All ① 世界 Change URL						
	Find Subscriptions			-			
	14.50						
	15:60						
	38-10						
	\$7.60						
	10.00						
	18:00						
	20.40						
	23:40						
<b>三</b>	20-00						

ay			< Day View	Month >				Q.+
ON MY MAC Home Work SUBSCRIPTIONS	2012 Monday, 15 C	kt 🔁	Enter the URL of the calend Calendar URL: http://projec default.aspxi	19 Oct Saturday. 20 Oct	Sunday, 21 Oct			
Timerable	12.00			Cancel (S	Subscribe	J		
	+3.00							
	14.00							
	1500							
	10.00							
	1700							
	18.00							
	10.00							
	80.00							
	2100							
<b>E E</b>	naan							

## Step 3: Enter the URL of the calendar

Step 4: Set any refresh options, and press OK

day			Q,
N MY MAC Mone Wook BISCR PTDNS Timitalie	2012 Manday, 15 Oct #6day 11.00 12.00 13.00 14.00 14.00 14.00	*3587231 - Archer, A" Info       18 Oct       Saturday.         Name:       3587231 - Archer, A       •       •         Description:       •       •       •         Subscribed to:       http://projecti-dm.scientia.com/xml/defaul       •       •         Location:       On My Max       •       •         Remove:       # Arms       •       •         # Atachiments       •       •       •         Last updated:       Wednesday, 17 October 2012 08:49:23       •       •         Auto-refresh:       Every day       •       •       •	20 Oct Sunday, 21 Oct
	17.00 18.00	Gancel	
	20:00		
	10.00		11



🗳 🛞 🗵 🗇 🍪 🚍 🖗 🛪 🐵 🝙 날 🐼 📈 S 🗤 🖶 S 🖓 🚋

1

#### Step 5: The calendar will appear in the list of subscriptions